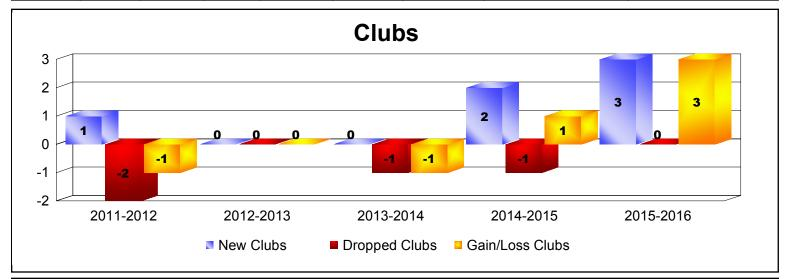
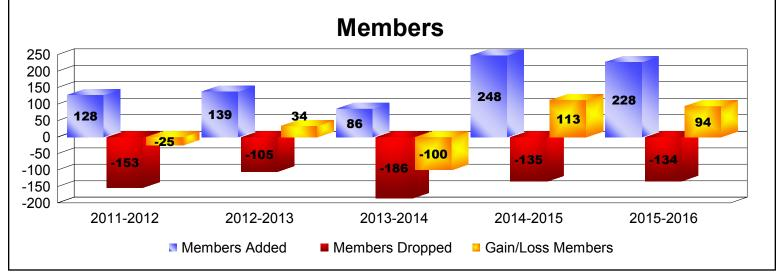
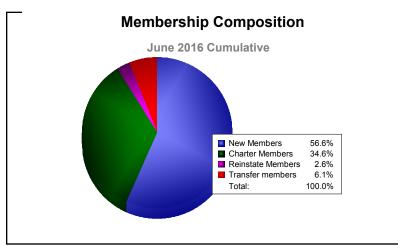
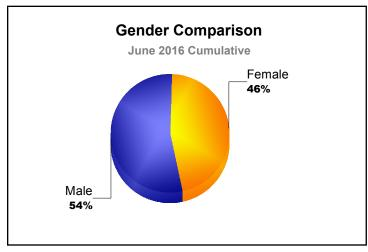
District R 3 As of June 2016 Cumulative

Year	New Clubs	Dropped Clubs	Gain/ Loss Clubs	New Members	Charter Members	Reinstate Members	Transfer Members	Total Member Added	Total Members Dropped	Gain/ Loss Members
2011-2012	1	-2	-1	96	27	4	1	128	-153	-25
2012-2013	0	0	0	132	3	4	0	139	-105	34
2013-2014	0	-1	-1	75	0	8	3	86	-186	-100
2014-2015	2	-1	1	193	52	3	0	248	-135	113
2015-2016	3	0	3	129	79	6	14	228	-134	94
Average	1	-1	0	125	32	5	4	166	-143	23









MBR0065 Page 1 of 1 9/15/2016 10:46:45AM